
### **TOTAL SHIELD**

# FOR ELECTROMAGNETIC AND GEOPATHIC DISTURBANCES



- Balanced earth resonance accurate to .005 Hz
- ■Engineered to run through a lifetime of use
- Unparalleled versatility and function
- Choice of four function modes

### WHAT IS HAPPENING TO EARTH'S NATURAL MAGNETISM?



Scientists have documented that the Earth's field periodically waxes and wanes. Geological evidence indicates this building and diminishing of the Earth's field is tied to a planetary polar shift every million years or so. A full 5% decline has been recorded in the last 100 years. Technology is the major disruptive factor in our balance with the Earth's naturally occurring resonance and magnetism. Much in the same manner as the ozone layer and the oxygen content of our atmosphere are being depleted, the Earth's natural magnetism is being disrupted.

### WHY DO I NEED THE TOTAL SHIELD?

The Magnetic Field: All living things have become tuned to the status quo in the magnetic field of the earth. To have the field change and stay at the changed level would not normally cause a problem in the living cell. This does actually occur as the earth rotates in its orbit about the sun. The slight tilt of the earth's axis creates a corresponding change in magnetic intensity; our bodies have learned to handle this. The technology of modern society has created situations where magnetic field intensity has become a variable. Walking past a household appliance such as a washing machine when it has a solenoid energized will put you in an area where the magnetic intensity is different. Depending upon the phase of the solenoid that is on, magnetic intensity could be either higher or lower. What matters is that the intensity is different. To compound the problem, two or more solenoids may be pulled in alternately. The washing machine is just one example. Other products around us will act the same way--to name a few: a toaster, an electric alarm clock, a power line in the wall. Reactions to the changing magnetic intensity vary from mild to extreme. In plants you may see stunted growth, little or no yield, mutations or simply refusal to grow.

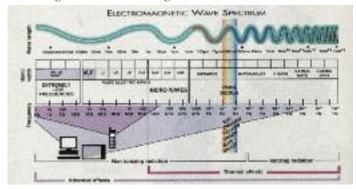
With domestic livestock and poultry, the reactions to changing magnetic intensity will, as with plants, vary from mild to extreme. Mass suicides have been observed in poultry during severe electrical storms. These more severe storms will cause the magnetic field intensity to become almost an alternating field due to the rapid change. During this time, poultry will actually pile in a

large heap with each layer, causing the layer below it to suffocate. In other cases, chickens will not eat or move around until magnetic intensity returns to a stable level. Cattle, sheep and goats appear to be fine during a storm. However, at the end of the storm, the entire herd will become agitated and very nervous, and they will be off their feed for several days afterward. Similar behavior can be seen in cattle when pastured in a field with high-tension lines transversing the field. Humans also will exhibit abnormal behavior when magnetic intensity changes. Some people develop a rash; some become sluggish and fatigued. In severe reactions, dizziness and nausea will be present until the intensity is stable. Chronic illness and emotional distress are prevalent during periods of magnetic change.

The Electric Field: In addition to the earth's natural magnetic field, there is a natural electric field. As with the magnetic field, we have adjusted to the normal electric field. It is only when this electric field becomes a varying one that living things suffer. Even though the electric field and the magnetic field are closely linked in nature, differing reactions may occur. The static electric field between the cloud layer and earth ground is reasonably constant. When the cloud-layer electron charge increases to a certain point, a lightning bolt will pass from cloud layer to ground. At this point, the electric field breaks down in the area surrounding the lightning bolt. Conversely, the magnetic field will greatly increase in this area due to the high level of electron flow through the atmosphere. When caught in this, you feel first the hair-raising effect of the abnormally high electric field. Immediately afterward, you feel the draining effect of the higher-than-normal magnetic field strength. Lightning is one of nature's ways of producing a third force called the electromagnetic field.

We have discovered ways to produce strong (man-made) electromagnetic waves at frequencies from below 1 hertz to greater than 50 gigahertz (1 GHz is equal to 1 billion Hz.) Fortunately, only low frequencies tend to be most harmful to people, plants and animals. Unfortunately, studies have shown that living near high-power lines creates life-threatening problems. In a research report in the *American Journal of Epidemiology* by Nancy Wertheimer, PhD, and Ed Leeper, PhD, they concluded that children living in homes near overhead electrical wires carrying high current died of cancer at twice the rate as children living in homes near low-current wiring. A Swedish researcher at a conference held by the U.S. Department of Energy reported a link between cancer and power lines. The Department of Health has issued guidelines on the amount of time technicians may work on rooftops where radiating devices are located. Increased mental problems are often observed during the days before and after a solar eclipse. (During this time, the earth's magnetic field will fluctuate greatly.) It is imperative that we protect ourselves and our animals from the growing environmental hazard.

The graphic below illustrates the broad spectrum of man-made electromagnetism in our environment. Some frequencies shown occur naturally, but man-made sources of electromagnetism exist throughout the entire scale.



### **HOW DOES THE TOTAL SHIELD WORK?**

The Total Shield acts as an absorption and neutralizing unit for harmful electromagnetic radiation from anything electrical, including power lines, electric blankets, household appliances, computers, Wi-Fi, low-frequency broadcasting stations, TVs, and even solar flares. The device emits the Schumann Resonance, which is the earth's natural magnetic field of 7.83 Hz. This the field we evolved with long before man-made fields existed.

The Total Shield has three settings: **EP** (Electromagnetic Protection), **GW** (Geopathic Wave protection) and **Both. EP** (the left position on the bottom switch) is used when the electromagnetic field is much greater than the geopathic field. Typical of a location where you would use EP position would be a household adjacent to an electric power substation or with a lot of electronic equipment. Electromagnetic field levels are extremely high near substations.

**GW** (the right position on the bottom switch) is appropriate where magnetic and electric field intensity changes are more of a problem than electromagnetic waves. Normally, this setting would be used in remote rural areas such as the sparsely populated plains areas. These places do not have the high levels of electromagnetic pollution found in states with large populations. Or, you may know that you live in an area with high geopathic waves. These are caused by geological anomalies or water flowing directly underground.

The **Both** setting (the middle position on the bottom switch), which handles electromagnetic and geopathic problems simultaneously, operates these functions in a time-sharing (alternating) mode: EP is on 50 percent of the time and GW

function is on 50 percent of the time. This is the setting most often used. It has been noted in laboratory experiments that intermodulation products will cause an apparent frequency shift when two or more frequencies are mixed. Switching between EP and GW at the Schumann rate reinforces the synchronism between you and the earth.

Synchronism to the earth rate is vital for all living things. Without this connection, there is always the feeling that you are a little out of sorts. Irritability and nervousness can be signs of a loss of connectivity to earth through the earth pulse. The Total Shield broadcasts the earth rate over a large area (20,000 to 40,000 square feet, depending on the model) by using the shunt conductor as a radiating Tesla antenna. It does this when the bottom switch is in the **Both** or **EP** position.

### WHAT DO THE COLORS MEAN?

Near the top of the Total Shield is an unmarked switch. This switch is used to select the colors of the blinking light. In the **GW** position, choose red, yellow, or both colors alternating. In **EP**, choose from green and yellow combined, or green only. In the **Both** position, choices are green and yellow, green and red, or all three colors. The "Both" position with all three colors activated is the only setting that will activate HAARP protection (see page x for more information on HAARP). Some people will react to different colors in a negative or positive way and find it helpful to be able to choose the color they want. Because the lights are blinking at the Schumann Resonance, they can be used for stress relief or to help with biofeedback. If you do not want to look at the lights, turn the unit toward the wall or place it behind a piece of furniture or other object.

## HOW DOES THE TOTAL SHIELD ACT AS AN ELECTROMAGNETIC ABSORPTION UNIT?

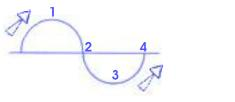
We have set up lab experiments with a piece of equipment that we made for the U.S. Navy. This unit is called the grid dip oscillator/absorption wave meter. This unit produces an electromagnetic wave at any frequency between .05 KHz and 990 MHz. There is a tuning head which has a transmitting coil attached to it. During the course of the experiment, the unit is set to produce and transmit a frequency we will call f(1). A tuned element is placed at a point distant from the transmitting coil of the absorption meter. The tuned element is set to a frequency we will label f(2). We then adjust the tuning of the tuned element. When the adjustment causes f(2) to approach the frequency of f(1), the power produced by the transmitting coil becomes weaker. When the coupling factor is near unity, all of the power produced by the transmitting coil is absorbed by the tuned element,

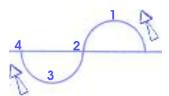
and there is no effective radiation from the transmitting coil. This effect is observed by using a grid dip meter at the output of the transmitting head. The output level goes to zero when the tuned element is set to frequency f(1) with close coupling. Theory places no limit on the power level or the quantity of frequencies that can be neutralized (shunted) by the tuned element. Practical considerations involved are size and economy. Consider that the Total Shield is the tuned element. With a large internal Tesla coil, it is capable of neutralizing most electromagnetic pollution. Because the Total Shield cannot be put close enough to the transmitting source to eliminate it, it functions to dilute the negative fields by flooding an area with the earth's natural resonance, 7.83Hz. In some areas where the unit is overpowered, one or more may need to be added. We also have units with extra coils for exceptionally bad situations such as a high concentration of electrical equipment and people with electrical sensitivity (see back page for sizes.)

### CHARACTERISTICS OF THE TOTAL SHIELD FIELD

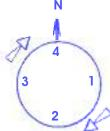
The key to the Total Shield's effectiveness is the presentation of the following four characteristics of the earth-resonant field.

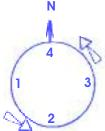
I. A direct current biphasic sine wave, reversing direction on every cycle.





Fully polar rotational: alternating around the compass clockwise, then counterclockwise in sequence.





- 3. Output attenuated to an energetically assimilable level.
- 4. Predetermined in shape and density, set by a unique design of field emitters. A poor field emitter can make earth resonance an irritant rather than a harmonizing influence.

### HOW DOES THE TOTAL SHIELD ACT ON MAGNETIC, ELECTRIC AND GEOPATHIC FIELDS?

Scientists and engineers are familiar with the term "smoothing choke." This is an item that smooths out the fluctuations in current that are caused by varying loads. When current makes a sudden increase, the choke will slow down the change. When current makes a sudden decrease, the choke will supply additional current. A flow of current through a conductor creates a magnetic field. If you place a second conductor next to the first one and send an equal current in the direction opposite to the first one, it too will create a magnetic field. The two fields will be of opposite direction and will therefore cancel out each other.

In a similar manner, the Total Shield acts as a smoothing choke when the function switch is in the GW position. An internal network detects the magnetic and electric field fluctuations. The waves are reversed by 180 degrees and the changes are rebroadcast; the field changes now oppose each other and are nullified. (You can think of this as analogous to a noise- canceling device.) We do not advise using the Total Shield in the GW function without primary power.

#### **OPERATING INSTRUCTIONS**

Simply connect the AC adapter to the Total Shield and plug the unit into a power source. Then select the wave and color settings you want. (See pages 3 and 4 for details on these settings.)

The best location for the unit is in a central part of your house. If you live in a two-story house, put the Total Shield on the second level in a central location. Just like the waves that are harmful to you, the Total Shield does not need to be seen to be effective. For protection of livestock, place the Total Shield in the barn. In this environment, placing the unit in a plastic bag will extend its life. (A corrosive atmosphere will degrade the switches and the power jack on the back of the unit). If primary power is not available, the Total Shield will continue to work in the EP position, although both bandwidth and shunt conductance will be degraded by a minimum of 10 to 1. We do not recommend long-term use without primary power.

We strongly suggest that you plug the Total Shield into a surge protector. Plugging it directly into an outlet can cause the transformer to malfunction if there is a power surge or power failure.

### WHAT IS HAARP, AND HOW DOES THE TOTAL SHIELD ADDRESS IT?

Total Shield now includes HAARP protection (High Frequency Active Auroral Research Program). What is HAARP? Here is a quote from the December 1995 and January 1996 NEXUS Magazine: "HAARP will zap the upper atmosphere with a focused and steerable electromagnetic beam. It is an advanced model of an 'ionospheric heater.' (The ionosphere is the electrically charged sphere surrounding Earth's upper atmosphere. It ranges between about 40 to 600 miles above Earth's surface.)

Put simply, the apparatus for HAARP is a reversal of a radio telescope: Antennas send out signals instead of receiving. HAARP is the test run for a super powerful radio-wave beaming technology that lifts areas of the ionosphere by focusing a beam and heating those areas. Electromagnetic waves then bounce back onto Earth and penetrate everything — living and dead. HAARP publicity gives the impression that the High-Frequency Active Auroral Research Project is mainly an academic project with the goal of changing the ionosphere to improve communications for our own good. However, other U.S. military documents put it more clearly: HAARP aims to learn how to 'exploit the ionosphere for Department of Defense purposes.' Communicating with submarines is only one of those purposes."

If you want additional information on this program, look at this Website: http://cow-flipper.hubpages.com/hub/HAARP-What-is-the-Truth

The HAARP protection on the Total Shield is activated from the upper switch, which determines the color combination of lights (see pages 2 and 3 for details on settings). This new mode, which turns all three lights on simultaneously and activates HAARP protection, is engaged by turning the upper switch all the way to the right and having the lower switch in the middle ("Both") mode.

The HAARP mode puts out a frequency of 1.6 megahertz. The Total Shield generates the same 1.6 megahertz and uses this frequency to cancel out the harmful incoming frequency (similar to noise cancellation technology). The coverage area for HAARP is approximately one-third of the coverage of the Total Shield's normal area. For example, the single-coil unit covers 20,000 square feet in the EMF and Geopathic modes; the HAARP coverage area is about 6,666 square feet. You should keep the unit at least three feet away from yourself when using the HAARP mode.

#### **SPECIFICATIONS**

**Power Requirements:** 1 amp at 9 to 15 volts DC. 115V AC wall adapter is supplied to derive DC voltage. Pigtail on request.

Weight: 2 lbs. for single-coil unit. Increase by .25 lb. for each coil added.

**Dimensions:** 9.5" high by 4.5" wide. Support bumper adds .375 inch in height.

#### **Conductance:**

One Coil: 1 x 10 E12 MHO equivalent shunt conductivity

Two Coil: 1.414 x 10 E12 Three Coil: 1.707 x 10 E12 Four Coil: 2.000 x 10 E12

### **Maximum Field Input:**

One Coil: 100 millivolts/square meter Two Coil: 141 millivolts/square meter Three Coil: 170 millivolts/square meter Four Coil: 200 millivolts/square meter

Minimum Field Input: Measurable to 1XE-12 volts per square meter

### **Effective Coverage Area:**

One Coil: 20,000 square feet (when field does not exceed 10 millivolts

per square meter)

Two Coil: 28,280 square feet Three Coil: 34,641 square feet Four Coil: 40,000 square feet

**Magnetic Opposition:** Equivalent to a value of 1 h(oersted) in an area of 20,000 square feet (grid line nulling)



P.O. Box 4158, Santa Fe, NM 87502 Showroom: 3201 Richards Lane, Suite A

Toll-free: (800) 497-9516 Local: (505) 982-2688 www.cutcat.com

The Total Shield is solely intended for your personal experimentation with 7.83 Hz (Schumann Resonance). No medical claims are made or implied. For any physical problems that you believe are caused by exposure to electropollution, consult your healthcare practitioner.